



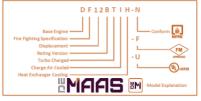


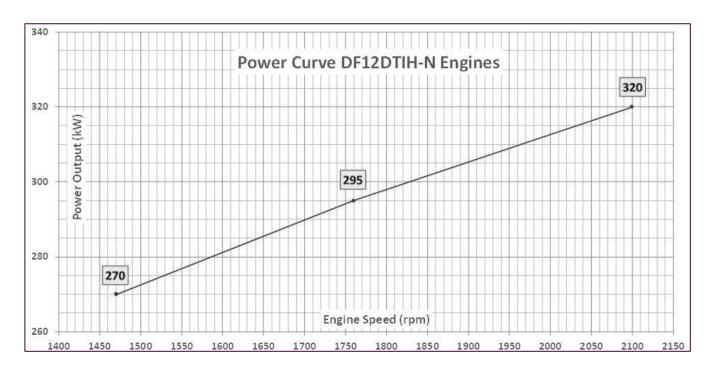
DF12DTIH-N SPECIFICATION SHEET

MODEL	Engine Ratings kW(hp) @ Rated speed rpm			
	1,470	1,760	2,100	
DF12DTiH-N	270 (367)	295 (401)	320 (435)	

ENGINE SPECIFICATIONS			
• Engine Series		DOOSAN PU126TI-Upgraded	
• Engine Type		In-line 4 cycle, water cooled 6 cylinder	
Aspiration		Turbo charged & Intercooled	
 Combustion Type 		Direct injection	
• Bore x Stroke mm (inch)		123 (4.84) x 155 (6.1)	
Compression ratio		17:1	
Displacement	litre (inch³)	11.051 (674.5)	
Rotation		Anti-Clockwise	
• Weight	kg	1,030	
Valves lashes at cold	mm (inch)	Intake 0.30 (0.0118) Exhaust 0.30 (0.0118)	
Wiring Diagram		No. 01.900.07WDEN.03 (Optional)	
Panel Diagram		No. 01.900.07PDEN.03 (Optional)	
• Oil pan capacity litre (gal.)		High level 23 (6.1) Low level 20 (5.3)	
Battery Capacity	Ah	150 recommend (battery not incl.)	
• Coolant capacity litre (gal.)		26 (6.9)	







ENGINE RATINGS BASELINES

Engines are not to be used for continuous duty. Engines are to be used only for stationary emergency standby fire pump service. According to NFPA 25 engines are to be tested 30 minutes per week at no pump flow and full pump flow once per year.

Engines are rated at standard SAE conditions of 29.61 in. (7,521 mm) Hg barometer and 77°F (25°C) inlet temperature (approximates 300ft. (91.4m) above sea level) by the testing laboratory (see SAE Standard J1349).

A deduction of 3 percent from engine horsepower rating at standard SAE conditions shall be made for diesel engines for each 1,000ft. (305m) altitude above 300ft. (91.4m).

A deduction of 1 percent from engine horsepower rating as corrected to standard SAE conditions shall be made for diesel engines for every 10°F (5.6°C) above 77°F (25°C) ambient temperature.

To determine the maximum allowable pump load, a deduction of 10% must be made.

Restricted: Use ratings only for stand-by fire pump applications

Copyright and ownership of this Power Curve is vested in De Maas B.V., whose prior written consent is required for its use, reproduction or for publication to any third party. All rights reserved.

Tested at standard SAE conditions of 29.61 in. (7,521 mm) Hg barometer and 77°F (25°C) inlet temperature (approximates 300ft. (91.4m) above sea level) by the testing laboratory (see SAE Standard J1349). Used Diesel fuel ASTM 2D.

Molenvliet 51, 3335 LH Zwijndrecht, The Netherlands Date: 1 January 2021

Tel: +31 (0)10 4196530

Web: www.demaasffe.nl Mail: info@demaasbv.nl Doc.: 02.03D.01SPEN.04

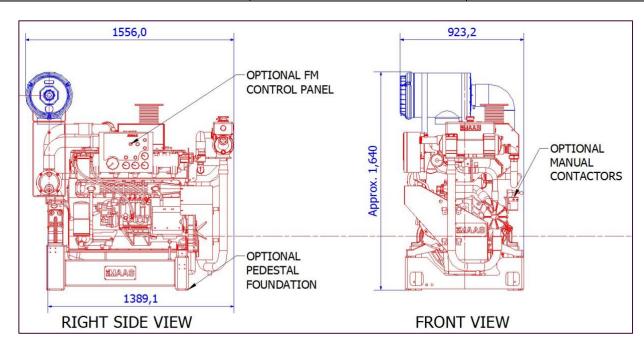








Engine Equipment	Standard	Optional	
Air cleaner	Heavy-Duty Model with Total Closed Engine Breather	-	
Alternator	24 Volts x 45 Amps with belt guard	-	
Exhaust protection	Sheet Steel Guarding	PIPE MATRASSES	
Exhaust flex connection mm (inch)	113.0 (4")	-	
Flywheel housing	SAE 1	DRIVE LINE	
Flywheel connection	SAE 14, Number of Teeth 152	STUB SHAFT	
Fuel filter	Full flow, cartridge type	-	
Fuel Lines	-	Flexible hoses according ISO 15540	
Engine heater	230 Volts 1,500 Watt	3,000 Watt	
Governor speed	Constant speed, mechanical	-	
Heat exchanger	Tube Stack Type	Suitable for Sea Water conditions	
Control / Instrument panel	-	Build on Engine	
Junction box	-	Integrated in control panel	
Lube Oil filter	Full flow, cartridge type	-	
Lube Oil pump	Gear type, driven by crankshaft	-	
Manual start	-	On instrument panel	
Overspeed control	-	Electronic instrument panel, test on instrument panel	
Run-stop control	-	On instrument panel	
Starters	24 Volts - 6 kW	-	
Throttle Control	Adjustable speed control	Remote speed control	
Water pump	Centrifugal type driven by gear	FURTHER OPTIONS ON REQUEST	
Mountings	Industrial type	PEDESTAL MOUNTING	



Molenvliet 51, 3335 LH Zwijndrecht, The Netherlands Date: 1 January 2021

Tel: +31 (0)10 4196530

Web: www.demaasffe.nl Mail: info@demaasbv.nl Doc.: 02.03D.01SPEN.04